

The euro: voices from the Commonwealth

Studying the structure and dynamics of flows of goods and services between Commonwealth countries and European Union member states

Rationale and outline for a long-term research project

Brian Camilleri Malta Enterprise

Dr Kalina Koleva Central Bank of Malta

Joint Research Initiative of the Central Bank of Malta and Malta Enterprise







Merchandise trade between the Commonwealth and the European Union

-Brief-





Introduction

- Our main aim is to provide a number of high level insights on trade between countries in the EU and the CW.
- Goods data (merchandise trade) at a 2 digit level classified under SITC, REV. 4 was sourced from UN Comtrade.
- Goods data is in USD, 2016.
- Three trade dimensions are presented
 - Dimension 1: trade between CW countries (including UK) and the EU27.
 - Dimension 2: trade between CW countries (excluding UK) and the EU28.
 - Dimension 3: a 'what if' analysis where the data pertaining to the UK is actually removed from both groups of countries.
- The role of the euro as an invoicing currency in extra-EU trade.



Dimension 1

CW (including UK) and EU27





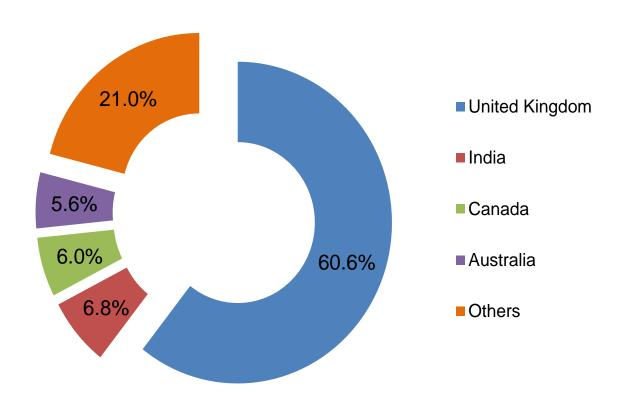
Main CW importers from the EU27

(CW including UK, EU27)

USD \$ 2016

CW imports (by country) from the EU27

(by importer share in total CW imports from the EU27)



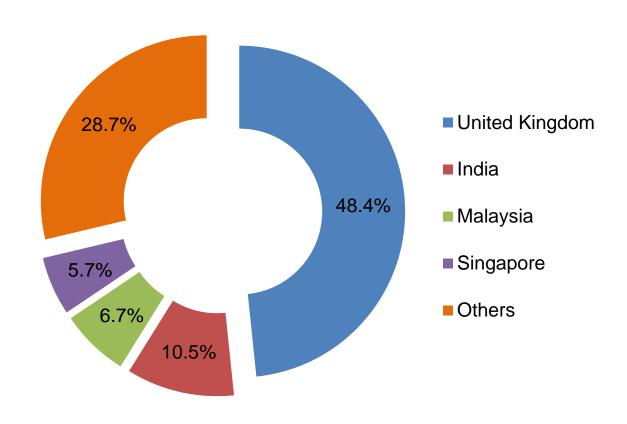
Main CW exporters to the EU27

(CW including UK, EU27)

USD \$ 2016

CW exports to the EU27

(by exporter share in total CW exports to the EU27)





Dimension 2

CW (excluding UK) and EU28





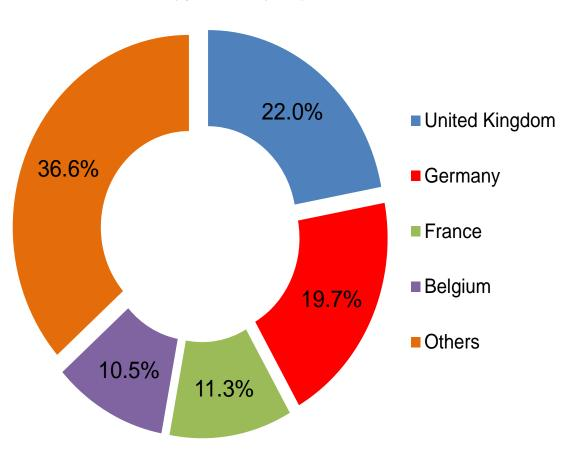
Main EU28 importers from the CW

(CW excluding UK, EU28)

USD \$ 2016

Main EU28 importers of CW goods

(by share of importer)



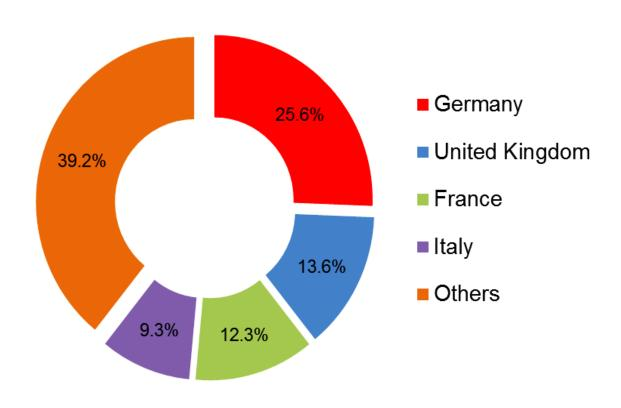
Main EU28 exporters to the CW

(CW excluding UK, EU28)

USD \$ 2016

Main EU28 exporters to the CW

(by share of exporter)





Dimension 3

CW (excluding UK) and EU27



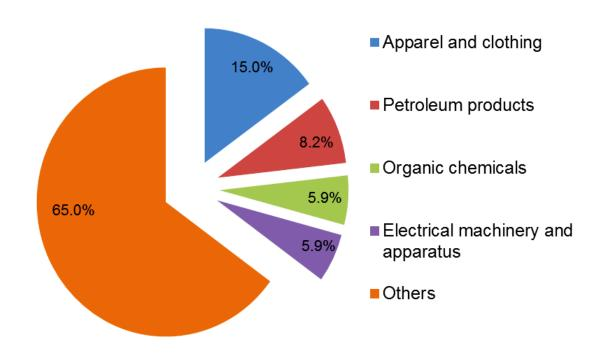


Main products exported to the EU27

(CW excluding UK, EU27)

USD \$ 2016

TOP 4 products exported by the CW to the EU27

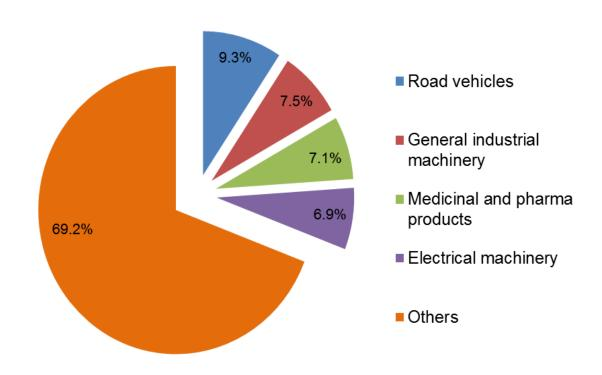


Main products imported from the EU27

(CW excluding UK, EU27)

USD \$ 2016

TOP 4 products imported by the CW from the EU27





Dimension 3.1

Exports and Imports
CW (excluding UK) and EU27



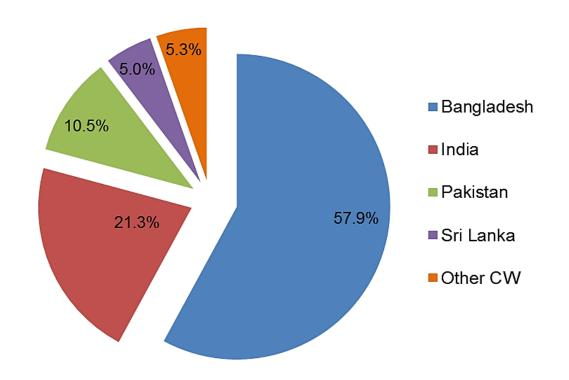


Main CW exporting countries of clothing to the EU27

USD \$ 2016

Main CW exporters of clothing and apparel to the EU 27

(share in total CW exports of clothing to the EU27)

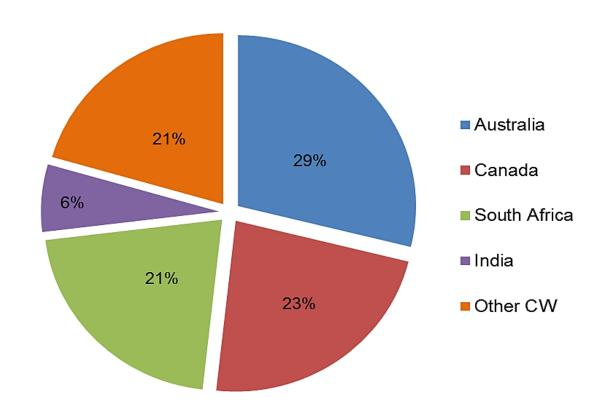


Main CW importers of road vehicles from the EU27

USD \$ 2016

Main CW importers of road vehicles from the EU 27

(share in total CW imports of road vehicles from the EU27)





Dimension 3.2

Exports and Imports CW (excluding UK) and World





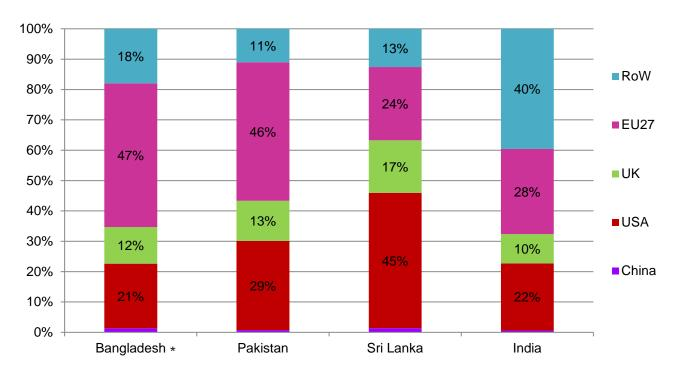
Exports of clothing and apparel

(CW excluding UK, EU27)

USD \$ 2016

Flows of exports of clothing and apparel to the world

(main CW exporters, by share and selected regions)



^{*} Bangladesh: 2015 data

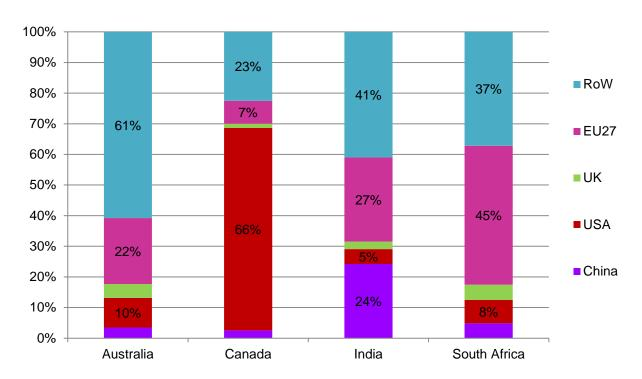
Imports of road vehicles

(CW excluding UK, EU27)

USD \$ 2016

Flows of CW imports of road vehicles from the world

(main CW importers, by share and selected regions)



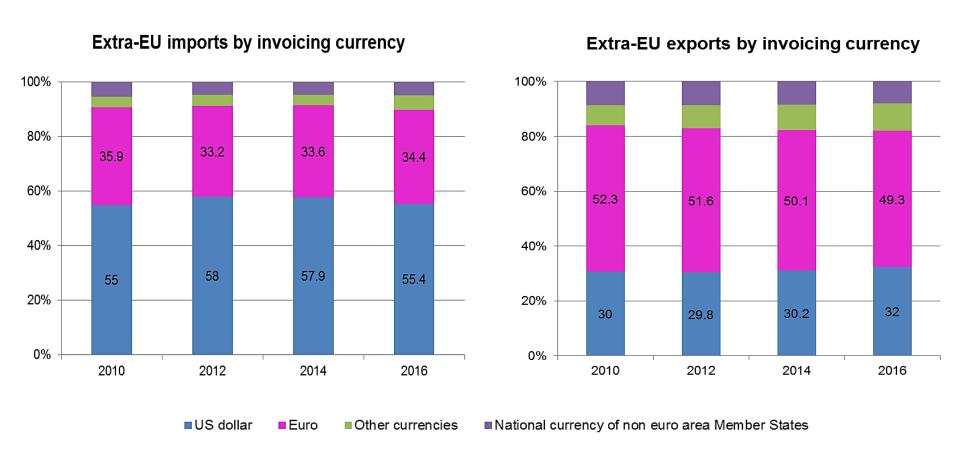


The euro Some facts





Extra EU trade by invoicing currency



Way forward

- Additional research in the areas of merchandise trade:
 - at a disaggregated level
 - time series analysis, including developments in exports and imports markets for CW countries
 - individual country trade profiles
- Inclusion of the "services" dimension in the project
- Analysis of existing trade agreements and their impact on trade and on FDI
- Developments in terms of trade
- FDI perspective
- Role of currency in commercial transactions between CW and the EU



Thank you



